

## Scholarship Season

2022-2023

#### Begin Your Search

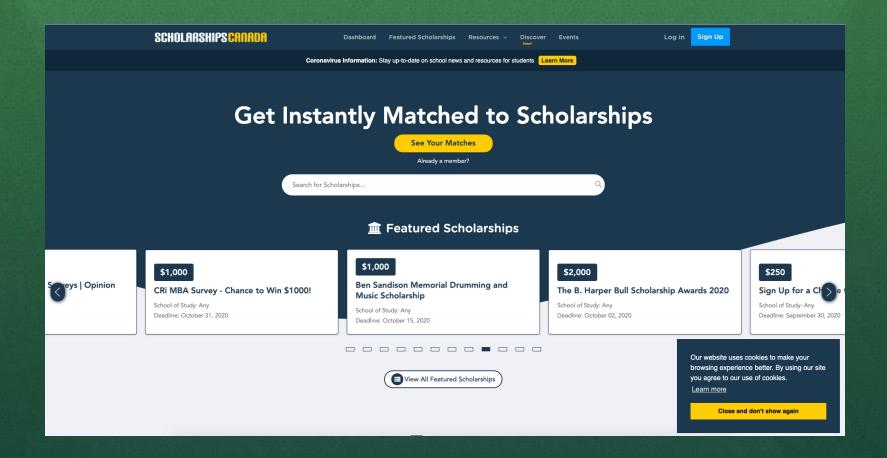
- Go to SCHS website
  - Click on "guidance"
  - Click on the "Career Center" button
  - Click on "Scholarships" tab
  - Click on "SCHS Scholarship Directory"
    - Scroll down and click on the link "Scholarship Directory for Springbank High School Students"
      - Preview this document there are 6 pages of scholarships (listed in order according to their deadline). The scholarships listed have last year's deadline this will be updated soon.

ADVISORS: Please allow students 5 min. to browse the Scholarship directory!

#### How to Apply

- Under the same "Scholarship" tab, click on "How to Apply"
- Read each section important tips are offered

# Register For Scholarships Canada



#### Register with: Universities Canada



PRIORITIES

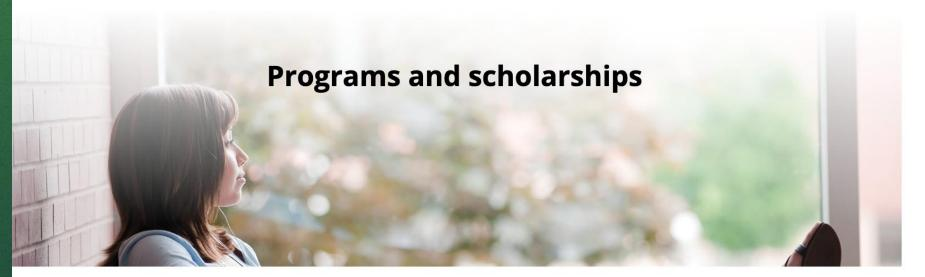
JNIVERSITIES

PROGRAMS AND SCHOLARSHIP

ROLIT

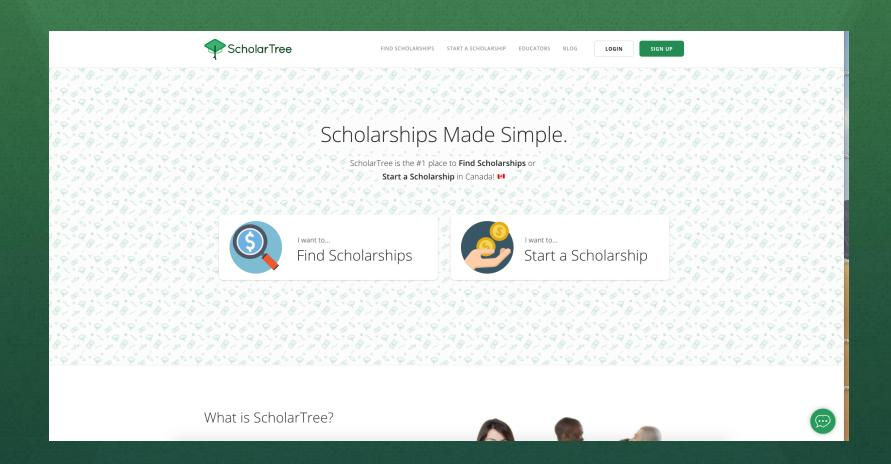
MEDIA ROOM

R FRANÇA



Universities Canada manages government-funded international partnership programs and more than 120 scholarship programs on behalf of private sector companies.

#### Register with: Scholartree.ca





#### Step 1: Search

- Step 1: Search
- There are thousands of scholarships, awards and grants available to help finance your education! Many scholarships are awarded on academic achievement. However, other awards are awarded for athletic involvement, leadership, community service, area of interest and the institution you plan on attending.
- Check out the <u>post-secondary institution</u> you plan to attend for possible scholarships and entrance awards.
- Search online using a free search tool like <u>yconic.ca</u> (login required).
- Talk to your parents and/or relatives they may be members of a club or organization or their employer may offer awards to family members.
- Talk to your high school guidance counsellor.

### Step 2: Apply

- Step 2: Apply
- Complete the appropriate scholarship application form. Keep a copy.
- Do you meet the requirements as outlined on the application?
- Apply well before the application deadline.
- Mail your application before the deadline (a late application may not be accepted).
- Keep extra letters of recommendation and transcripts on hand (it will save you time when applying for more than one award.
- Follow-up with award sponsor before the deadline to make sure your application was received.

### Step 3: Write the Essay

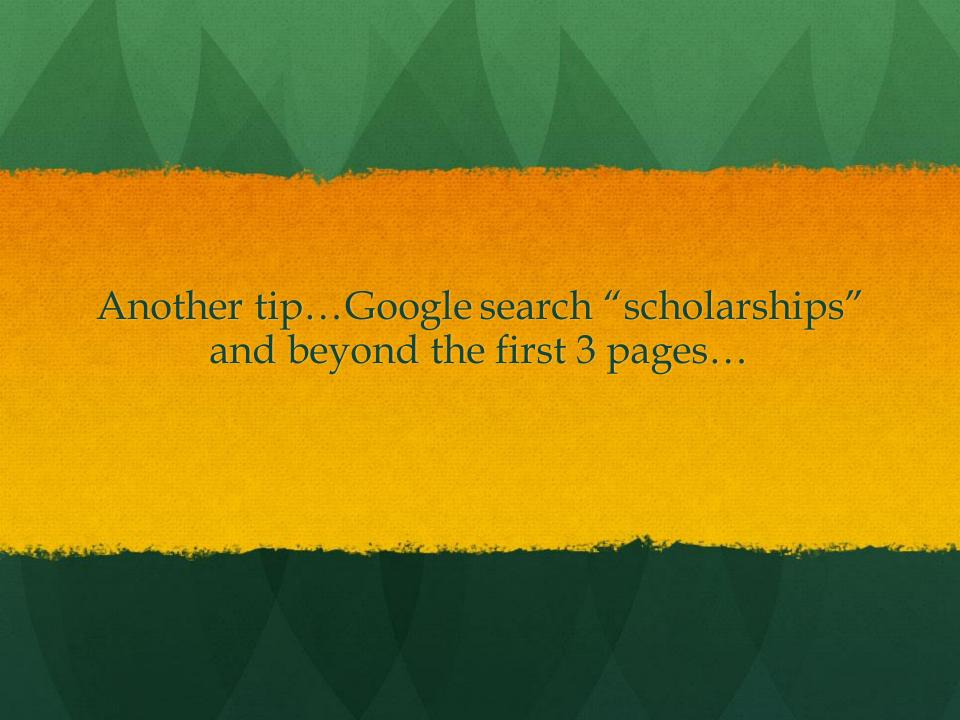
- Step 3: Write the Essay
- Write that essay; if an essay is a requirement, it may be the deciding factor.
- Give yourself plenty of time.
- Read the instructions carefully, and seek advice from a family member, friend, teacher or counsellor.
- Go for quality, rather than quantity.
- Use clear and concise language and avoid the use of slang.
- Review your essay. Read it aloud. Refine it.
- Proofread! Better still, have someone read and proofread your essay.
- Keep a copy on file with a few changes you may be able to use it for another scholarship.

#### Step 4: Get the Money

- Step 4: Get the Money
- Make sure you meet all the conditions to receive the money: full-time enrollment, maintaining residency, institution you are attending, etc.
- If you move, advise the scholarship donor of your new address.
- If you are required to attend an awards ceremony, luncheon, etc., be there, be gracious and dress appropriately.
- Thank the donor and references when appropriate.

# Step 5: Maintain your Scholarship Potential

- Step 5: Maintain Your Scholarship Potential
- Keep your marks, athletics, leadership and volunteer work at an outstanding level and continue to look for scholarships as you progress through your studies.
- Be positive. Believe in yourself and in your chances of winning a scholarship. It takes hard work and time, but the rewards are well worth the effort.



RISE up and do the Work!
There is a lot of money to be granted!